





SIGNING WITH CHILDREN How do you use signs?

- ✓ Sign slowly
- ✓ Only sign key words
- ✓ Speak naturally with signs
- ✓ Use signs correctly
- Ensure that adults and children in contact with signer can also use and understand signs
- ✓ Teach signs formally (only a few at a time)
- ✓ Use signing informally all the time
- ✓ Do not overload child with too many signs
- Only teach signs that are useful to the child you are working with

Signing can be used with objects, photos or symbols, as appropriate. Signs can be gradually phased out if a child develops clear speech. Some people will always need signs. Even learning a few key signs such as 'drink' and 'toilet' can enhance some children's lives enormously. If you are unsure about which signs to introduce, ask your speech and language therapist.







SIGNING WITH CHILDREN Why do signs help?

- ✓ They are usually easy to recognise, eg drink, sleep
- ✓ Signs can be prolonged for emphasis
- ✓ Key words are signed helping the listener to focus on the most important parts of the sentence
- ✓ Visual information is easier to remember and understand.
- ✓ Signs can help the child realise the difference between 2 similar words, eg. house/mouse
- ✓ Signs can help all children to be more easily understood
- ✓ Gains attention
- ✓ Improves eye contact
- ✓ Sociability increases
- ✓ Vocalisation increases
- ✓ Expressive speech may develop.
- ✓ More readily understood
- ✓ Stimulates the same area of the brain as speech
- ✓ Helps early attempts to communicate to be successful
- ✓ Signing can help some children 'find' forgotten words
- ✓ Children with unclear speech can be understood and can prove that they can read

These outcomes have been shown to be far more common in children taught to sign than in those who have not.







USEFUL SIGNS for preschool children

Greetings	Feelings	Objects	Questions	Transport	Activities
Hello Goodbye	Like Happy Sad Hurt	Bed TV Teddy Brick Book Spoon puzzle film iPad	What Who Where Which	car bus train bike	Play Cook Wash Sleep bath dirty music cut swim singing
Places	Special Occasions	People	Other	Food	Actions
School/Preschool Home Shop Toilet Outside beach	birthday	I, me we Mum Dad Friend You baby brother sister grandma grandpa boy girl lady man teacher	no yes finish wait good quiet more cat dog	orange juice water milk dinner drink yoghurt sandwich apple hot banana biscuit crisps eat	speak look listen come go give help sit down stop

Pre-Scholl V0514

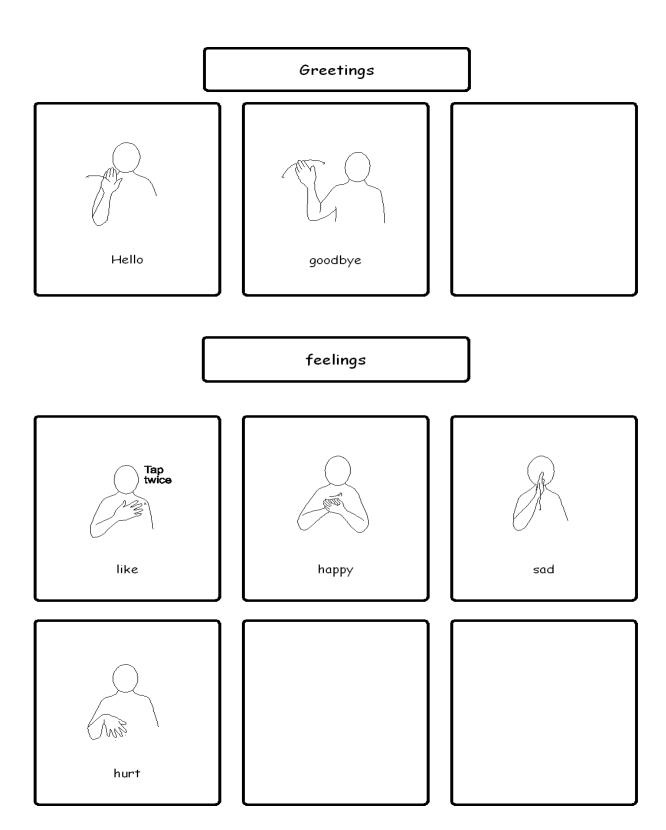
Virgin Care

w: www.virgincare.co.uk









Pre-Scholl V0514

Virgin Care

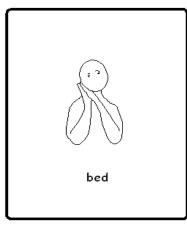
w: www.virgincare.co.uk

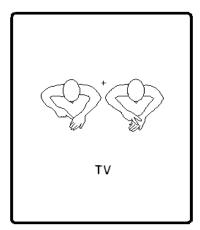


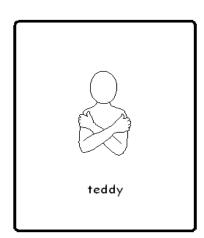


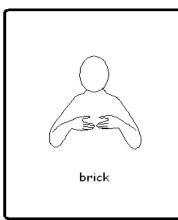


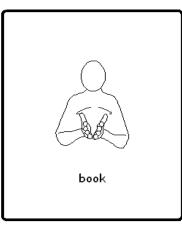
objects

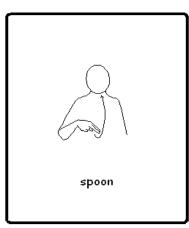


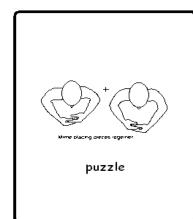














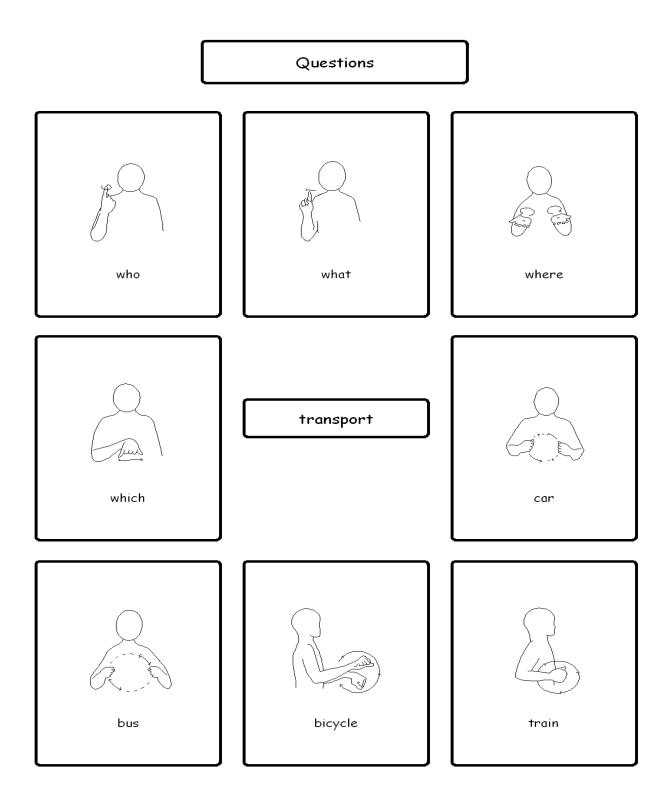


Pre-Scholl V0514









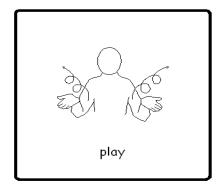
Pre-Scholl V0514

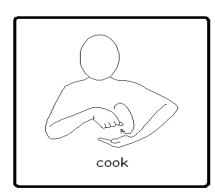


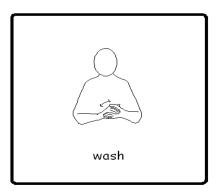


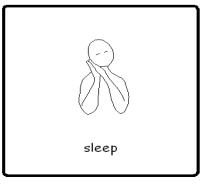


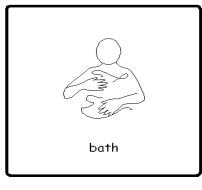
Activities




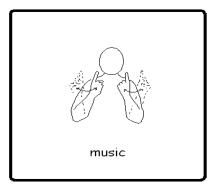


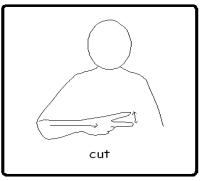


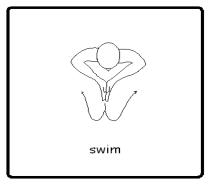













Date: 15/11/2017 v1.0




Pre-Scholl V0514







Places










Other



Pre-Scholl V0514








Date: 15/11/2017 v1.0

People



Pre-Scholl V0514








Date: 15/11/2017 v1.0

People



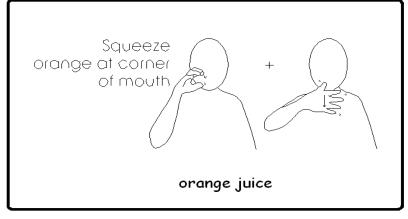
Pre-Scholl V0514

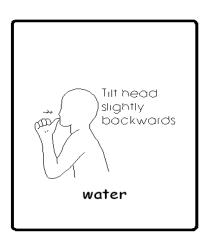


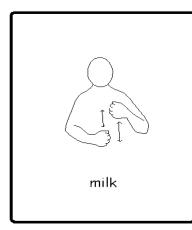





food

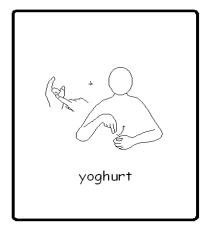





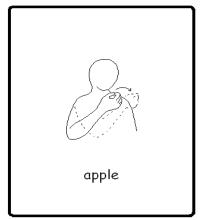












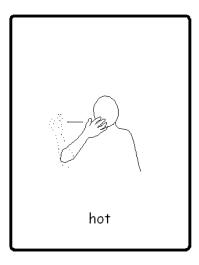
Pre-Scholl V0514




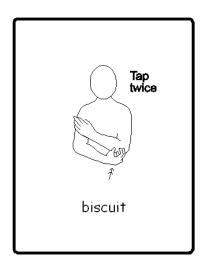




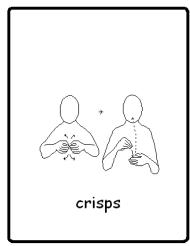
Food

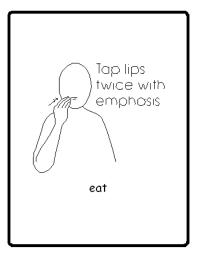






Date: 15/11/2017 v1.0



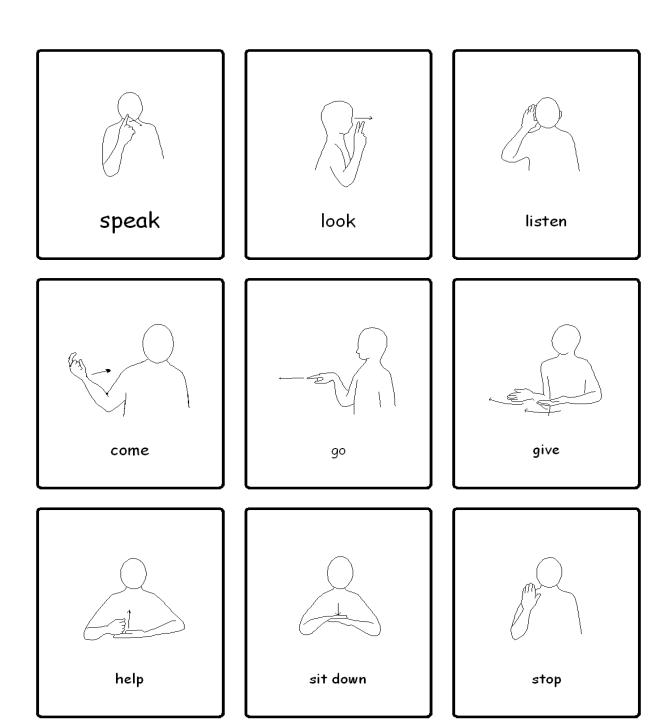








Actions

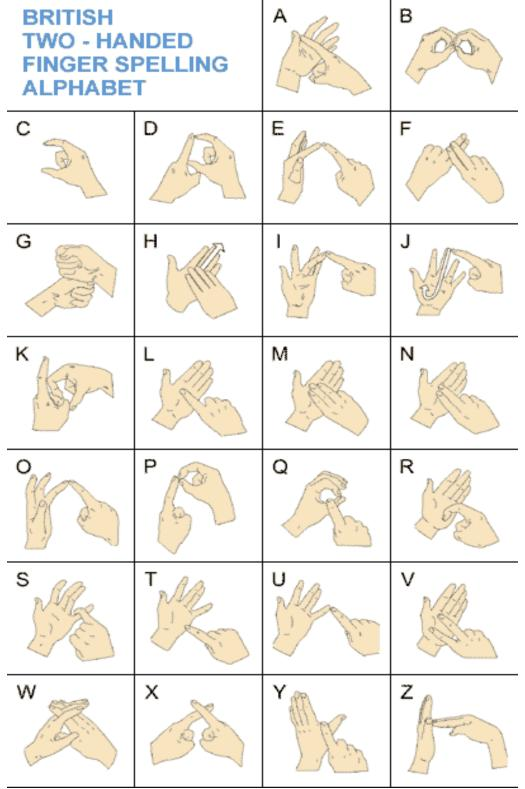


Pre-Scholl V0514









Pre-Scholl V0514

Virgin Care

w: www.virgincare.co.uk